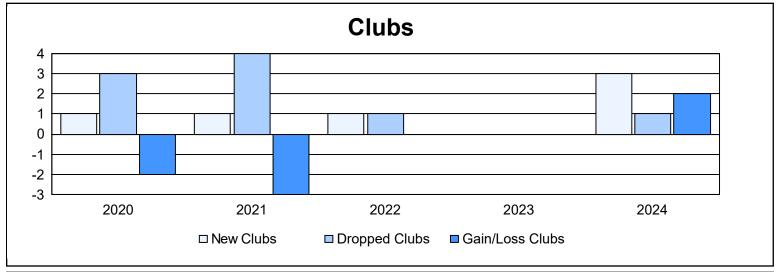
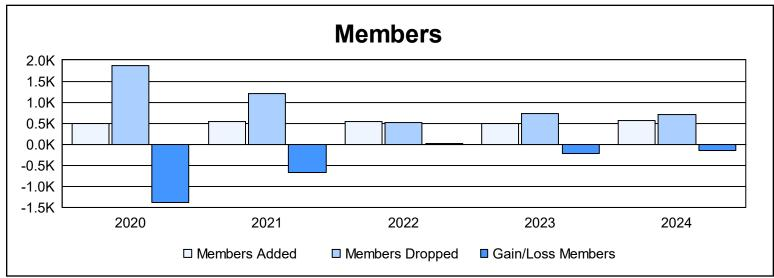
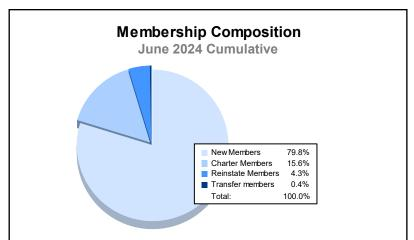
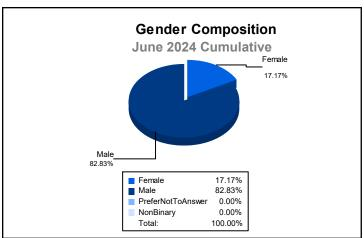
District 356 C As of June 2024 Cumulative

Year	New Clubs	Dropped Clubs	Gain/ Loss Clubs	New Members	Charter Members	Reinstate Members	Transfer Members	Total Member Added	Total Members Dropped	Gain/ Loss Members
2019-2020	1	3	-2	416	35	26	2	479	1,860	-1,381
2020-2021	1	4	-3	384	59	82	2	527	1,198	-671
2021-2022	1	1	0	456	36	26	16	534	515	19
2022-2023	0	0	0	472	0	16	1	489	719	-230
2023-2024	3	1	2	449	88	24	2	563	716	-153
Average	1	2	-1	435	44	35	5	518	1,002	-483









MBR0065 Page 2 of 2 8/14/2024 5:23:19PM